



Christophe Armengol, CFO, North Sea Canada

ABG Sundal Collier Oil Services Conference London, February 28, 2013



Safe Harbor

his presentation contains both historical and forward-looking statements. These forward-looking statements are not based on historical facts, but rather reflect our current expectations concerning future results and events and generally may be identified by the use of forward-looking words such as "believe", "aim", "expect", "anticipate", "intend", "foresee", "likely", "should", "planned", "may", "estimates", "potential" or other similar words. Similarly, statements that describe our objectives, plans or goals are or may be forward-looking statements. These forward-looking statements involve known and unknown risks, uncertainties and other factors that may cause our actual results, performance or achievements to differ materially from the anticipated results, performance or achievements expressed or implied by these forward-looking statements. Risks that could cause actual results to differ materially from the results anticipated in the forward-looking statements include, among other things: our ability to successfully continue to originate and execute large services contracts, and construction and project risks generally; the level of production-related capital expenditure in the oil and gas industry as well as other industries; currency fluctuations; interest rate fluctuations; raw material, especially steel as well as maritime freight price fluctuations; the timing of development of energy resources; armed conflict or political instability in the Arabian-Persian Gulf, Africa or other regions; the strength of competition; control of costs and expenses; the reduced availability of government-sponsored export financing; losses in one or more of our large contracts; U.S. legislation relating to investments in Iran or elsewhere where we seek to do business: changes in tax legislation, rules, regulation or enforcement; intensified price pressure by our competitors; severe weather conditions; our ability to successfully keep pace with technology changes; our ability to attract and retain qualified personnel; the evolution, interpretation and uniform application and enforcement of International Financial Reporting Standards, IFRS, according to which we prepare our financial statements as of January 1, 2005; political and social stability in developing countries; competition; supply chain bottlenecks; the ability of our subcontractors to attract skilled labor; the fact that our operations may cause the discharge of hazardous substances, leading to significant environmental remediation costs; our ability to manage and mitigate logistical challenges due to underdeveloped infrastructure in some countries where we are performing projects.

Some of these risk factors are set forth and discussed in more detail in our Annual Report. Should one of these known or unknown risks materialize, or should our underlying assumptions prove incorrect, our future results could be adversely affected, causing these results to differ materially from those expressed in our forward-looking statements. These factors are not necessarily all of the important factors that could cause our actual results to differ materially from those expressed in any of our forward-looking statements. Other unknown or unpredictable factors also could have material adverse effects on our future results. The forward-looking statements included in this release are made only as of the date of this release. We cannot assure you that projected results or events will be achieved. We do not intend, and do not assume any obligation to update any industry information or forward looking information set forth in this release to reflect subsequent events or circumstances.

This presentation does not constitute an offer or invitation to purchase any securities of Technip in the United States or any other jurisdiction. Securities may not be offered or sold in the United States absent registration or an exemption from registration. The information contained in this presentation may not be relied upon in deciding whether or not to acquire Technip securities.

This presentation is being furnished to you solely for your information, and it may not be reproduced, redistributed or published, directly or indirectly, in whole or in part, to any other person. Non-compliance with these restrictions may result in the violation of legal restrictions of the United States or of other jurisdictions.



1. Technip Today



A World Leader Bringing Innovative Solutions to the Energy Industry

- A world leader in project management, engineering and construction for oil & gas, chemicals and energy companies
- Revenues driven by services provided to clients Onshore/Offshore and Subsea
- Over 36,500 people in 48 countries
- 2012 Revenues: €8.2 billion; Operating margin¹ of 10% for the 4th year







North Sea Canada: Market Leadership in a Growing Market

Assets & Activities

- Engineering & project management centers
- Spoolbases
 - Orkanger, Norway
 - Evanton. UK
- Steel tube/thermoplastic umbilical plant
 - Duco Newcastle, UK
- Yard: Pori, Finland, specialized in Spar platforms fabrication
- Offshore wind: headquarters in Aberdeen, UK

Vessels













Technip in North Sea

- -4,900 people
- ■1st office founded in 1978



Key Projects

- •Quad 204, EPCI, UK
- Islav, ETH-PIP¹ EPCI, UK
- Asgard Subsea Compression, Norway
- Asgard Hot Tap, 1st remote retrofit tee hot-tap operation, Norway
- Bøyla , PIP¹ EPCI, Norway



- Regional Headquarter/ Operating centers
- Manufacturing plants (umbilicals)
- Construction yard
- Spoolbases

St. John's

As of Sept. 30, 2012

¹ ETH-PIP: Electrically Trace Heated Pipe-In-Pipe

² PIP: Pipe-In-Pipe

Fourth Quarter and Full Year 2012 Results



A World Leader Bringing Innovative Solutions to the Oil & Gas Industry





- Worldwide leadership
- Unique vertical integration
 - R&D
 - Design & Project Management
 - Manufacturing & Spooling
 - Installation
- First class assets and technologies
 - Technologically Advanced Manufacturing plants
 - High performing vessels
 - Advanced rigid & flexible pipes
 - Very broad execution capabilities

- Proven track record with customers & business partners
 - Engineering & construction
 - Project execution expertise
 - Early involvement through conceptual studies and FEEDs

Knowhow

- High added-value process skills
- Proprietary platform design
- Own technologies combined with close relationship with licensors
- Low capital intensity



2. Sustaining Profitable Growth

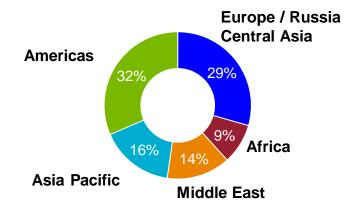


2012 Revenue Split by Geography


















Diversified Backlog by Contract Size and Type

Subsea

• €6.0 billion backlog

- Largest projects: Quad 204, Bøyla, Mariscal Sucre
- Over 10 projects in €100 350m
- Over 70 projects in €10 100m

Subsea contracts mix

- EPCI, tie-backs, installation
- Flexible supply
- Long-term charters
- Diving support
- Genesis field architecture

Onshore & Offshore

• €8.2 billion backlog

- Largest projects: Prelude FLNG, Ethylene XXI
- Around 15 projects in €100 600m
- Over 50 projects in €10 100m

Onshore & Offshore contracts mix

- EPC, E&P, Services
- Lump-sum contracts
- Reimbursable / convertible lump sum
- FEED / licensing
- Technology / equipment packages supply



Differentiating Assets





Heidelberg, Anadarko: early works

• **Big Dog, BP:** design phase, through 10-year frame agreement

Malikai Tension Leg Platform, Shell: awarded in 4Q 2012



- Large diameter flexible pipes for ultra-deep water
- Materials and coating for highly corrosive fluids
- Integrated Production Bundles



- Stone & Webster process technologies acquired in 2012
- Expertise and proprietary technologies in refining, petrochemicals, GTL, LNG and hydrogen
- License agreements in e.g. fertilizer and PTA



Differentiating Technologies: 2012 Industry and Technip Firsts

Subsea

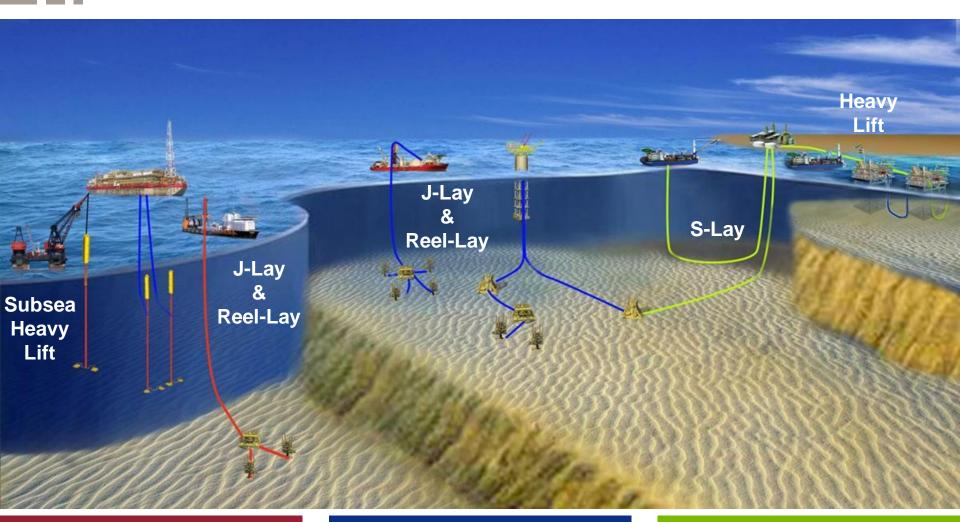
- Islay electrically traced heated pipe-in-pipe
 - World 1st ETH-PIP installed in the North Sea. improves flow assurance and reduces operating costs
- Large diameter S-Lay
 - G1200 vessel to lay 30" pipeline for Discovery System in the Gulf of Mexico
 - G1201 vessel laid 30" pipeline for Liwan project offshore China
- Leading edge tie-in
 - Industry first diverless hot-tap with the Skandi Arctic in the North Sea
- Pre-salt flexible pipe
 - Contract to supply Guara Lula NE pre-salt gas injection flexible pipes designed for 2,250 meter water depth at 552 bars, in Brazil

Onshore & Offshore

- Petronas FLNG 1
 - Contract award to design the 1st Malaysian FLNG, the second FLNG in the world after Shell Prelude FLNG awarded to Technip in 2011
- Aasta Hansteen Spar
 - EPC contract to design and build the 1st Spar for Norwegian waters leveraging our long-term relationship with Korean yards
- Ethylene crackers for Reliance Industries in India and CP Chem in the USA
 - Technology and engineering services contract to design world-scale ethylene crackers using proprietary technology from Technip and former Stone & Webster
- JBF Petrochemicals Ltd. PTA plant
 - World-scale purified terephthalic acid (PTA) plant in India leveraging Technip's long lasting collaboration with BP for PTA technology



Very Broad Execution Capabilities in Subsea



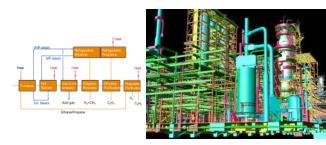
Ultra-deep water infield lines (Very high tensions: alliance with Heerema)

Deepwater infield lines

Deep-to-shore



Integrated Business Model: Target Contracts from Project Early Stages





Conceptual & Licensing

FEED

EPC

Key contracts won from FEED in 2012

- Ethylene XXI, Mexico
- Burgas refinery, Bulgaria
- Petronas FLNG 1, Malaysia

- Upper Zakum EPC 1, Middle East
- Aasta Hansteen Spar, Norway



Integrated Service Offering Across Segments



Wheatstone, Australia

Platform FEED

Platform detailed engineering

Subsea equipment & umbilical installation




Ichthys, Australia

FPSO & FPU detailed engineering

Offshore commissioning

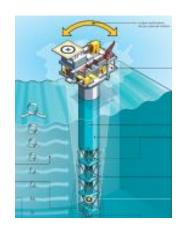
Supply of flexible pipe risers



Malikai, Malaysia

Tension Leg Platform EPC

Subsea export pipelines installation



Lucius, Gulf of Mexico

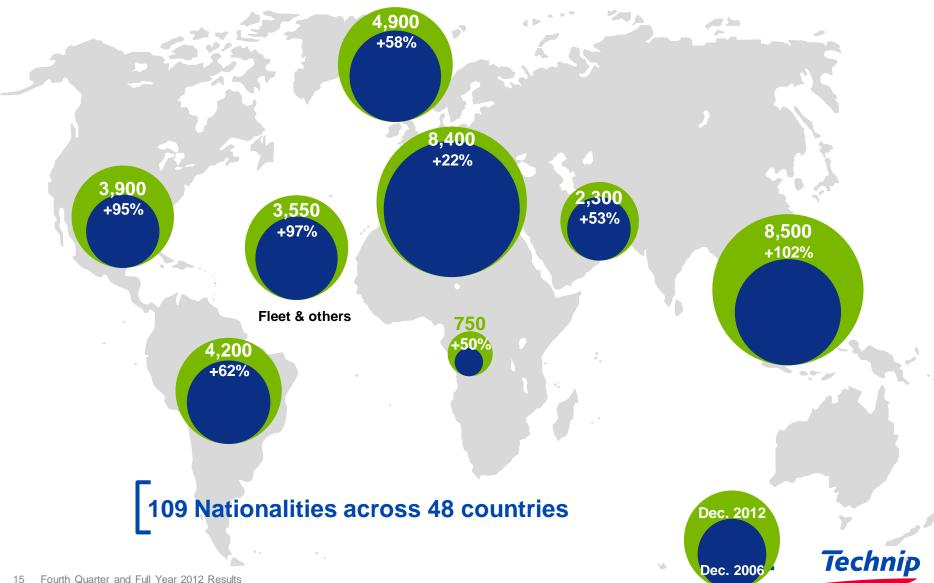
Lucius Spar hull EPC

Subsea field development





36,500 People Throughout the World, **Growing Close to Clients**



3. 2012: Operational & Financial **Highlights**



Group Financial Highlights

€ million (audited)

	4Q 12	Change	FY 12	Change
Revenue	2,300.5	14.2%	8,203.9	20.4%
EBITDA ⁽¹⁾	289.0	5.5%	1,016.6	15.1%
EBITDA Margin	12.6%	(104)bp	12.4%	(58)bp
Operating Income ⁽²⁾	237.5	14.1%	821.7	15.8%
Operating Margin ⁽²⁾	10.3%	(1)bp	10.0%	(40)bp

⁽¹⁾ calculated as operating income from recurring activities before depreciation and amortization



⁽²⁾ from recurring activities

Fourth Quarter & FY 2012 Net Income

€ million (audited)

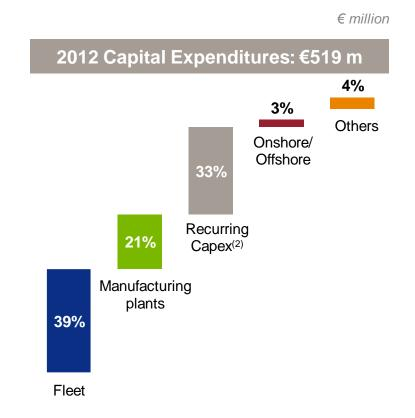
	4Q 12	Change	FY 12	Change
Operating Income ⁽¹⁾	237.5	14.1%	821.7	15.8%
Non-Current Operating Result	(2.5)	nm	(9.5)	nm
Financial Result	(35.7)	nm	(65.3)	nm
Share of Income of Equity Affiliates	1.0	nm	1.0	nm
Income before Tax	200.3	(3.8)%	747.9	5.2%
Income Tax Expense	26.4%	(313)bp	27.4%	(196)bp
Net Income	147.0	(1.7)%	539.7	6.4%

⁽¹⁾ from recurring activities



Net Cash Position

	3 Months
Net Cash Position as of September 30, 2012	183.5
Cash Generated from / (Used in) Operations	226.1
Change in Working Capital Requirements	3.2
Capital Expenditures	(161.3)
Other including FX Impacts ⁽¹⁾	(68.3)
Net Cash Position as of December 31, 2012	183.2



2013 Capex expected at a similar level



⁽¹⁾ Includes impact of assessment of purchase price allocation of Global Industries (2) Includes fleet maintenance, corporate & IT

4. 2013 Outlook



2013 Full Year Outlook(1)

Group revenue growing 11% to 16% to between €9.1 and €9.5 billion

Subsea revenue growing to between €4.3 and 4.6 billion, with operating margin⁽²⁾ around 15%

Onshore/Offshore revenue growing to between €4.7 and €5.1 billion, with operating margin⁽²⁾ between 6% and 7%

> (1) year-to-date exchange rates (2) from recurring activities



Backlog Visibility(1)

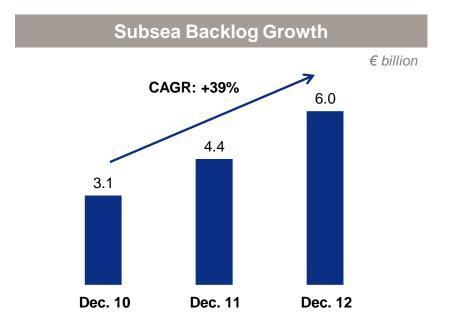
€ million

	Subsea	Onshore/Offshore	Group
2013	3,242	3,842	7,084
2014	1,682	2,820	4,502
2015+	1,126	1,539	2,665
Total	6,050	8,201	14,251

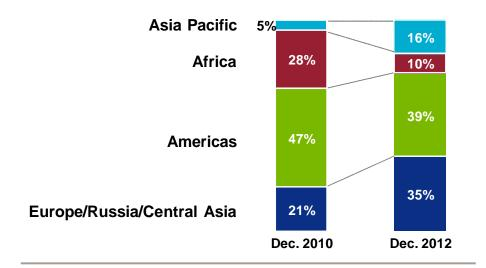


⁽¹⁾ Backlog estimated scheduling as of December 31, 2012

Key Factors Influencing 2013 Subsea MarginsA Busy, Growing Subsea Market Worldwide



Subsea Backlog Growth Towards Asia Pacific



New Assets in 2013 - 2014

- Deep Energy rigid & flexible pipelay vessel
- Deep Orient construction and flexlay vessel
- Açuflex flexible pipe manufacturing plant in Brazil
- Newcastle steel tube umbilical plant



2013 Operational Priorities

- Maintain our focus on project execution to ensure reliability in project delivery
- Delivery and use of differentiating assets, with start-up of the Deep Orient, Deep Energy & Açu plant
- Reinforce leadership position in offshore production facilities, notably on FLNGs and Spars
- Leverage our enhanced downstream technology portfolio notably in North America
- Grow equipment and technology: confirm flexibles as technology of choice for deepwater developments



Business Environment

North America

- Upswing in US Gulf of Mexico
- Increasing activity in Mexico
- US shale gas driving onshore downstream investments

Latin America

- Good visibility in Brazil with post-salt & pre-salt developments
- Clearer flexible opportunities

North Sea

- High level of subsea awards continues
- Increase in platform activity

Middle East

- Sustained volume of activity
- Good opportunities offshore
 & downstream

Africa

- Tendering activities across Gulf of Guinea, Congo, and Angola
- New discoveries to drive future onshore & offshore developments
- Project timing remains uncertain

Asia Pacific

- Emerging deeper water projects
- Australian gas projects continue to progress
- GDP growth drives refining, petrochemicals and fertilizer investments



Delivering Sustainable & Profitable Growth

Our Strategic Framework

Well diversified, profitable backlog

Key differentiating assets

Technology

Execution capability

Vertical integration

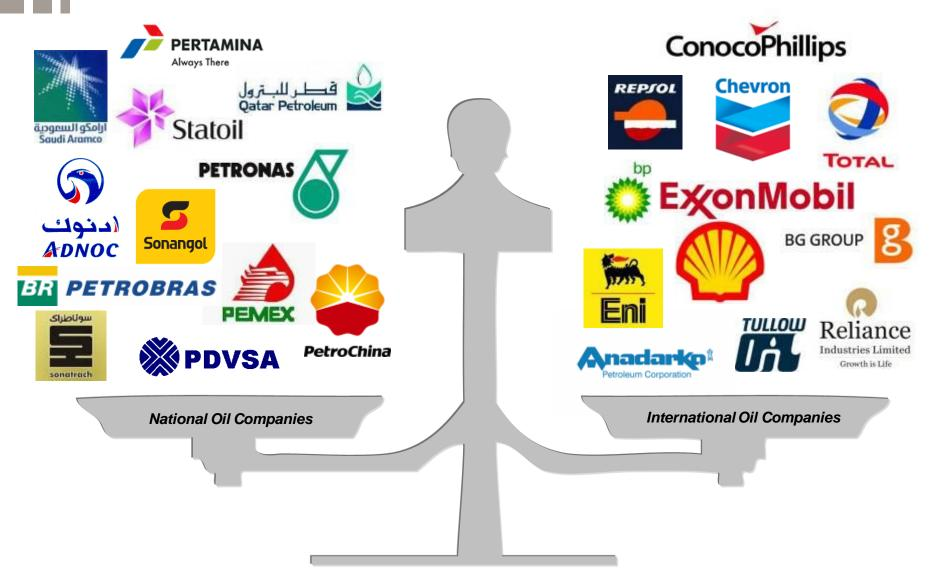
National content



5. Annex



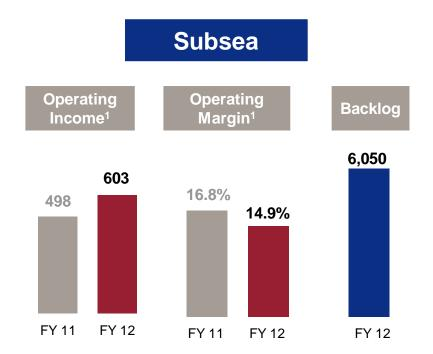
Diversified & Balanced Customer Base





Two Complementary Business Models Driving Financial Structure and Performance

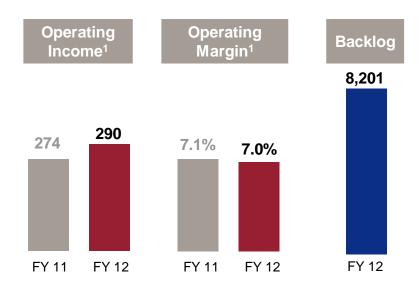
€ million



Capital intensive: fleet and manufacturing units

 Vertical integration from engineering to manufacturing & construction

Onshore/Offshore



- Negative capital employed: low fixed assets
- High degree of outsourcing & subcontracting



2012: Year of Growth

Financials

- Revenue increased by 20%, to €8.2 billion
- Operating margin⁽¹⁾ at 10% for the 4th year
- Net income of €540 million
- €14 billion backlog, with €12 billion order intake

Achievements

- Portfolio diversification maintained
- Technology and expertise driving order intake
- Global footprint strengthened and workforce expanded to 36,500 people
- Strategic acquisitions and alliances

Performance in line with our objectives

Technip

Fourth Quarter Subsea Highlights

€ million

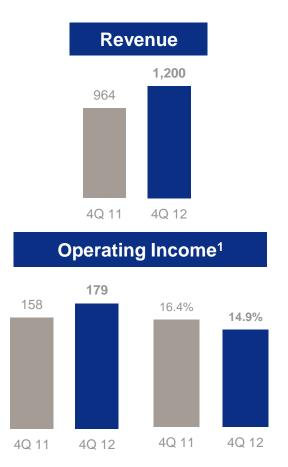
Offshore main operations completed

- Vigdis NE field development, Norway
- Jubilee 1A, Ghana

Main ongoing projects

- Boyla field development, Norway
- Goliat, Barents Sea
- Golden Eagle, UK
- BC-10 phase 2, Brazil
- Guara & Lula Nordeste, Brazil
- Mariscal Sucre, Venezuela
- CLOV umbilical supply, Angola

Overall group vessel utilization rate: 78%





Fourth Quarter Onshore/Offshore Highlights

€ million

Upstream

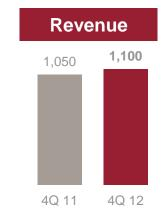
- Asab 3, UAE
- Ichthys FPSO, Australia
- Lucius Spar, Gulf of Mexico
- Hejre platform, Denmark

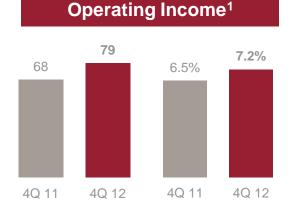
Gas, LNG & FLNG

- PMP, Qatar
- Prelude FLNG, Australia
- Petronas FLNG 1, Malaysia

Downstream

- Burgas, Bulgaria
- Jubail, Saudi Arabia
- Elastomer complex, Thailand
- Several engineering / FEED contracts in different countries







Consolidated Statement of Financial Position

€ million (audited)

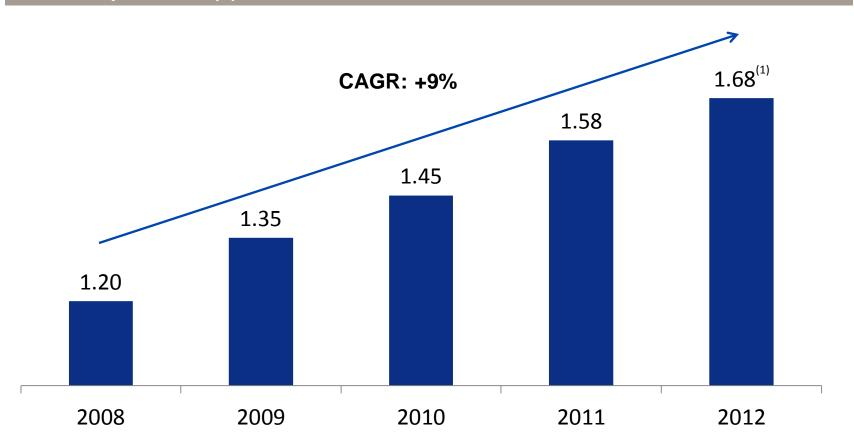
	Dec. 31, 2011 ¹	Dec. 31, 2012
Fixed Assets	5,662.0	6,022.2
Construction Contracts – Amounts in Assets	588.0	454.3
Other Assets	2,711.8	2,815.2
Cash & Cash Equivalents	2,808.7	2,289.3
Total Assets	11,770.5	11,581.0
Shareholders' Equity	3,673.3	4,014.4
Construction Contracts – Amounts in Liabilities	724.3	873.0
Financial Debts	2,151.6	2,106.1
Other Liabilities	5,221.3	4,587.5
Total Shareholders' Equity & Liabilities	11,770.5	11,581.0

⁽¹⁾ Restated with assessment of purchase price allocation for Global Industries



Steady Dividend Increase


Dividend per share (€) 2008 - 2012



⁽¹⁾ Recommendation of Technip's Board of Directors to be approved during the Annual General Meeting



Investment in Key Subsea Assets



7, incl. 1 under construction

construction

2007 2012 18 33, incl. 5 under

New long-term charters





Newbuild vessel in Norway, delivery in 2014



Onshore/Offshore Key Markets

Onshore Downstream Unique Position



Petrochemical & Ethylene



Refining



LNG & GTL



Fertilizer

Expertise in Full Range of Offshore Facilities



Floating LNG



Spar



Fixed platform



FPSO



Subsea Vertical Integration: Customer Support from Concept to Execution

Concept

Upstream Engineering With Genesis¹

- Pre-FEED* and **FEED**
- Offshore field development studies
- Innovative technology solutions for platform and subsea challenges

Execution

Project Engineering & Procurement

Manufacturing

Flexible risers and flowlines

R

0

J

Т

M

A

Ν

A

G

E

М

Ν

- Rigid Pipeline Welding/Spooling
- Umbilicals

Installation

- Flexible-lay
- Umbilical-lay
- Associated construction
- Rigid Reel-lay
- Rigid J-lay
- Rigid S-lay
- Heavy-lift for Subsea infrastructure
- Offshore topside installation

Support, Diving & Logistics





² FEED: Front End Engineering Design











R&D, Proprietary Software & Hardware

Delivering Best-for-Project Solutions Through Genesis

- **Y** GENESIS
- Genesis: A wholly owned subsidiary of Technip
- Provide independent, early phase engineering support to concept selection
 - Fixed and floating platform configuration and selection
 - Subsea architecture development and component selection
- Provide subsea engineering services from FEED through execution and operation
 - Project management / engineering management
 - Flow assurance
 - Deepwater expertise
 - Subsea production systems
 - Pipelines & risers
 - Risk & integrity management

Over 1,000 dedicated Engineers and Designers



Commercial Alliance with Heerema

- 5-year worldwide alliance agreement combining capabilities for EPCI projects in ultra-deepwater
- Working together through ad-hoc JV, consortiums or subcontract arrangements to best answer client requirements
- Alliance effective immediately on an exclusive basis
- First successes expected in 2013/2014, with offshore phases in 2015 and beyond











Ultra-Deepwater Challenges

Deeper water and heavier pipes



Vessels with higher tension pipe laying capacities



Heavier subsea equipment



Vessels with higher lifting/abandonment capacity



Larger developments with contracting interfaces increasingly difficult to manage by operators



Increasing use of EPCI contracts requiring extensive project management and execution experience



Increasing QHSE requirements



State-of-the-art vessels and experienced project management required





Helping Clients to Develop Ultra-deepwater Fields



- Geographical footprint covers key subsea markets worldwide (engineering, sales & business development, yards, spoolbases, flexible & umbilical plants)
- Track record in engineering & project management of complex projects
- Financial strength to endorse large contract responsibility



- Installation capabilities for Ultra-Deepwater
- Extensive track record of fabrication and installation of heavy and specialized pipelines
- Capabilities for remote areas lacking infrastructure, thanks to liftable reel-lay system





Unique set of capabilities for ultradeepwater market:

- Experienced engineering & project management
- High capacity vessels
- State-of-the-art laying technologies (J-, Reel-, S- and Flex-Lay)
- Logistic and construction network (yards, plants)
- Sales & business development network



High Performing Fleet of 33 Vessels¹







Diving & multi support vessels

13 units











¹ As of Dec. 31, 2012

² Vessels under construction

Our New Pipelay Vessel: Deep Orient





Flexible Pipe Manufacturing Plants



Offshore Manufacturing & Logistic Bases



Mobile, Alabama, USA



Evanton, UK



Orkanger, Norway



Port of Angra, Brazil

Dande, Angola



Umbilicals Manufacturing Plants



Providing Innovative Solutions for Offshore & Subsea Developments

Floating LNG

Spars

Carbon Fiber Armor Flexible Pipe

Integrated Production Bundle

Electrically Trace Heated Pipe-in-pipe



- Breakthrough: develop remote gas reserves
- World's first reference under construction
- 14 delivered out of 17, plus 4 ongoing projects



Solution for harsh waters

requirements



- Reduction of deepwater riser weight
- Reduce pipelay vessel capacity



- Improve flow assurance: multiservices and intelligent flexible pipe
- Combines gas lift, electrical cables. electrical heating, fiber optic monitoring and chemical injection services in one pipe



- Active insulation improving tie-backs flow assurance
- Energy effective design and cost effective installation



FLNG¹, an Innovative Solution for our Customers

- Floating LNG moving from concept to reality
- 2 facilities under construction after FEED completion
- Several conceptual studies for various clients

Shell FLNG

- 15 year master agreement
- LNG capacity: 3.6 mtpa
- Prelude FLNG in Australia under construction



Petronas FLNG

- LNG capacity: 1.2 mtpa
- Offshore Malaysia
- Floating LNG 1 under construction by Technip



Petrobras FLNG

- LNG capacity: 2.7 mtpa
- Pre-salt basin, Brazil
- Design competition won by Technip





Acquisition of Stone & Webster Process Technologies

- Acquisition completed on August 31, 2012
- Cash consideration of ~€225 million
- Perimeter excludes Toronto and Baton Rouge sites and all legacy EPC contracts retained by Shaw
- Cost synergies (notably premises, IT) approximately €7 million, with one-off transaction and transition costs in 2012 of ~€15 million
- The acquisition roughly doubles the revenues that Technip already generates from this type of activity to ~€400 million on a pro forma basis
- Looking forward, the acquired business should generate margins above those of the Onshore/Offshore segment, as well as having a more robust and lower risk earnings profile



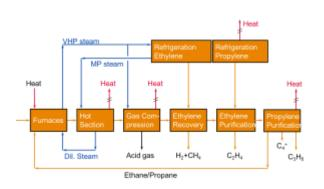
Technology Strength Diversifies Our Revenue

Process Technologies

Licenses

Process Design / Engineering

Proprietary Equipment









- Licensed proprietary technologies chosen at early stage of projects
- Process design packages / engineering to guarantee plant performance
- Assistance to plant start-up and follow-up during plant production

~US\$50 million*

Design, supply and installation of

critical proprietary equipment

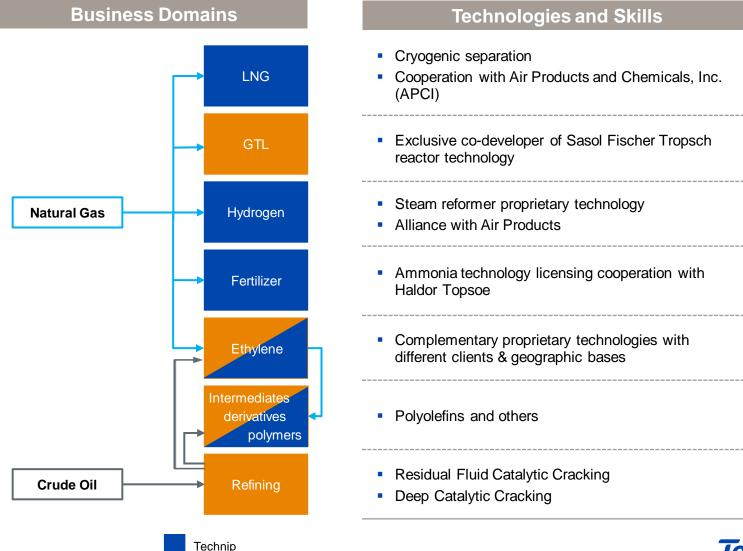
<US\$5 million*

<US\$50 million*



^{*} Project size order of magnitude

Stone & Webster Process Technologies: Enhanced Portfolio of Downstream Technologies





Worldwide Organization Dedicated to Downstream Technologies



Technip Stone & Webster Process Technology

- Team of ~1,200 people with specialists from both companies
- Cutting edge technologies in refining, hydrogen, ethylene, petrochemicals & GTL
- ~€400 million of revenue on a pro forma basis

Why

- Reinforce Technip's position as a technology provider to the downstream industry, with positive feedback from clients
- Additional revenue streams from enhanced technology and high-end proprietary solutions
- Strengthened commercial relationship with clients at early stages of projects



Technip Stone & Webster Process Technology Leading Position in Growing Markets

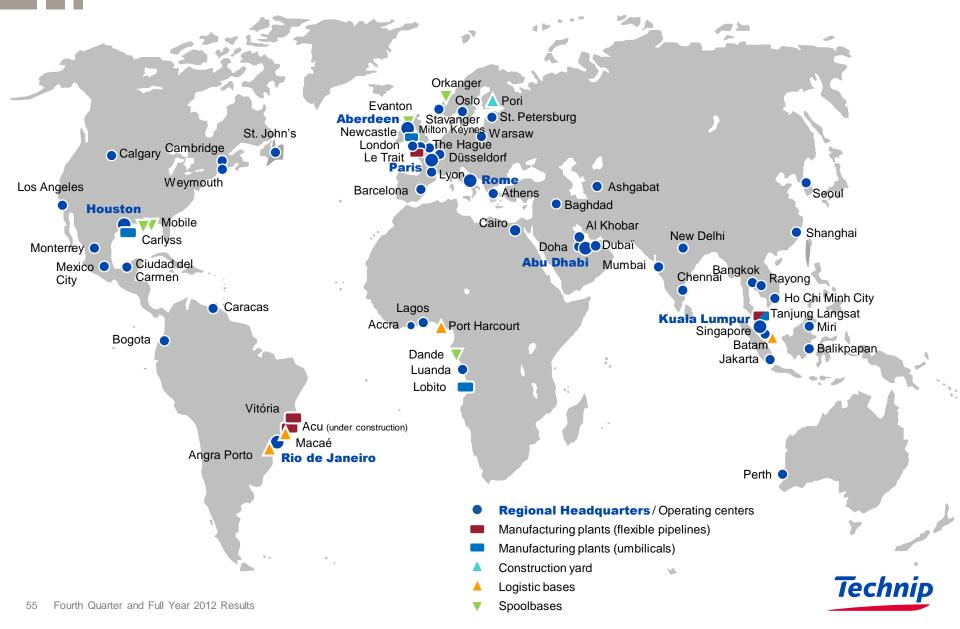
	Strong Track Record	Recent Key Projects
S&W Ethylene	 ~35% installed capacities with ~120 references ~25% of licensing over the past 10 years 	CP Chem cracker, USABraskem Comperj petrochemical complex, Brazil
Technip Ethylene	 ~25% of installed capacities over the past 10 years including 7 EPC 	Braskem / Idesa Ethylene XXI, MexicoReliance cracker, India
Petrochemicals	 Leading position around key proprietary technologies¹ through Badger JV 	 EBSM¹: El Dekila Egyptian Polystyrene Prod. Co., Egypt Cumene: Lihuayi Weiyuan Chemical Co. Ltd., China
GTL	Strong track-record and technology partnership with Sasol	Sasol Uzbekistan GTL, UzbekistanSasol Oryx plant, Qatar
Refining	 Resid FCC²: world leader, >75 references DCC²: unrivalled performance, >10 references 	 Resid FCC²: Takreer, UAE DCC²: Petro-Rabigh, Saudi Arabia & IRPC, Thailand
Hydrogen	■World leader with ~40% market share, inc. alliance with Air Products, >240 references	McKee & Memphis refineries, USAPetrochina Chengdu refinery, China



⁽¹⁾ Ethylbenzene / Styrene Monomer (EBSM), Cumene, Bisphenol A (BPA)

⁽²⁾ RFCC: Resid Fluid Catalytic Cracking. DCC: Deep Catalytic Cracking

A Unique Worldwide Footprint



Africa: Local Partner With Commitment to Long-term Presence

Assets & Activities

- Engineering & project management centers
- Umbilical manufacturing plant:
 Angoflex, Angola
- -Spoolbase: Dande, Angola
- Logistic base: Port Harcourt, Nigeria

Key Projects

- Pazflor, Subsea, Angola
- West Delta Deep Marine Phase 7 & 8A, Subsea, Egypt
- Jubilee, Subsea, Ghana
- Fertilizer FEED, Onshore/Offshore, Gabon
- Akpo FPSO, Onshore/Offshore, Nigeria

Technip in Africa

- ~750 people
- 1st office founded in 1995



Cairo

Dande V
Luanda
Lobito





- Regional Headquarter/ Operating centers
- Manufacturing plant (umbilicals)
- Logistic base
- Spoolbase

As of Sept. 30, 2012



Asia Pacific: Dedicated Assets for High Potential Market

Assets & Activities

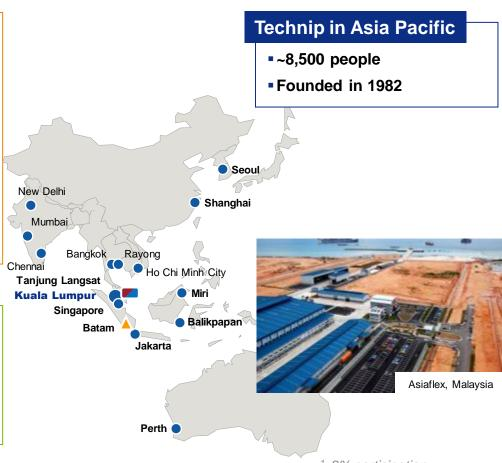
- Engineering & project management centers
- Flexible/umbilical manufacturing plant: Asiaflex, Malaysia, 1st and only one in Asia
- Logistic base: Batam, Indonesia
- Fabrication yard: MHB¹, Malaysia, with solid platform track record,
- Vessel



Deep Orient²

Key Projects

- Woodside GWF, Subsea, Australia
- Prelude FLNG, Onshore/Offshore, Australia
- FLNG FEED, Onshore/Offshore, Malaysia
- Biodiesel plant, Onshore/Offshore, Singapore



- Regional Headquarter / Operating centers
- Flexible & umbilical manufacturing plant
 - Logistic base



² vessel under construction

As of Sept. 30, 2012



Middle East: Largest Engineering Capacity in the Region

Assets & Activities

- Engineering & project management centers
- Wide range of services: from conceptual and feasibility studies to lump sum turnkey projects
- Construction methods center & supervision hub




Technip in Middle East

- -~2,300 people
- Founded in 1984



Key Projects

- OAG Package 1 on Das Island Facilities, UAE
- ASAB 3, UAE
- Khafji Crude Related Offshore, Saudi Arabia and Kuwait
- Upper Zakum 750K FEED, UAE
- KGOC Export Pipeline, Saudi Arabia and Kuwait



As of Sept. 30, 2012




North America: Solid Reputation With Enhanced Portfolio of Downstream Technologies

Assets & Activities

- Engineering & project management centers with Subsea, and Onshore/Offshore capabilities
- Spoolbases
 - Mobile, Alabama
 - Carlyss, Lousiana
- Umbilical plant
 - Channelview, Texas
- Vessels







North America

- •~3,900 people
- Founded in 1971







- Reel-lay tie-backs in the Gulf of Mexico
- Lucius Spar, Gulf of Mexico
- BP 10-year spar agreement, Gulf of Mexico
- Shell subsea engineering frame agreement with Genesis, US & Brazil
- Recurring activities, US & Mexico
 - Light reel-lay
 - Inspection, repair & maintenance, diving support & surveys



Regional Headquarter / Operating centers

Calgary

Cambridge

- Manufacturing plants (umbilicals)
- Spoolbases
- ¹ Operating partly in the Gulf of Mexico



Technip

Brazil: 35 years of Local Presence

Assets & Activities

- Engineering & project management centers
- Flexible/umbilical manufacturing plant
 - Flexibras: since 1986
 - Port of Açu: High-end flexible manufacturing plant¹
- Logistic base
 - Campos basin: FlexibrasSantos basin: Port of Angra
- R&D and test center
- Marine assets support base: Macaé
- Vessels



Key Projects

- Papa Terra IPB, Subsea
- Cubatao refinery, Onshore/Offshore
- P-56 semi-submersible, Onshore/Offshore

Technip in Brazil

- -~3,700 People
- Founded in 1977




- Regional Headquarter/ Operating centers
- Manufacturing plants (flexible pipelines)
- ▲ Logistic bases

As of Sept. 30, 2012

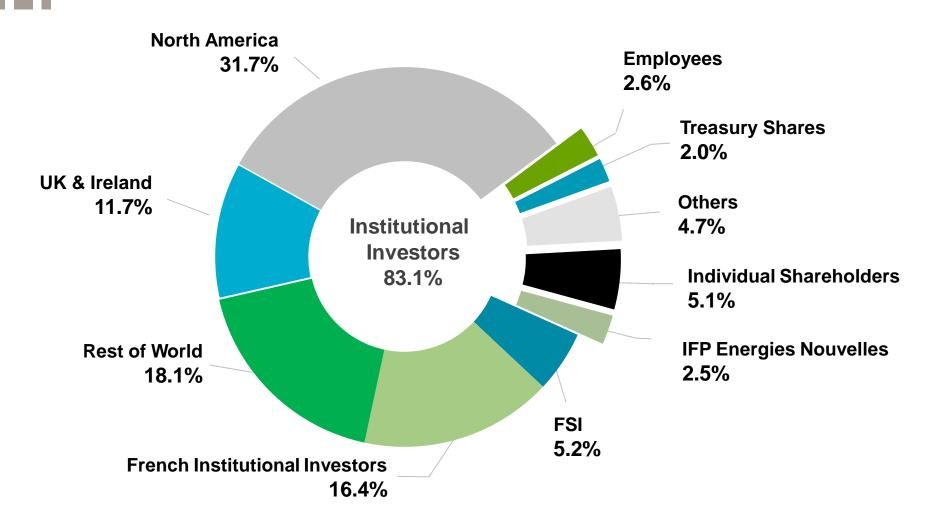
1 under construction



Technip in Brazil: Steady Development to Provide Unmatched Local Content



Shareholding Structure, November 2012



Listed on NYSE Euronext Paris



Technip's Share Information



ISIN: FR0000131708

Bloomberg: TEC FP Reuters: TECF.PA SEDOL: 4874160

OTC ADR ISIN: US8785462099

ADR: TKPPY

Convertible Bonds:

OCEANE 2010 ISIN: FR0010962704 OCEANE 2011 ISIN: FR0011163864

Private Placement Notes: ISIN: FR0010828095







Technip has a sponsored Level 1 ADR

Bloomberg ticker: TKPPY

CUSIP: 878546209

OTC ADR ISIN: US8785462099

Depositary bank: Deutsche Bank Trust Company Americas

Depositary bank contacts:

ADR broker helpline: +1 212 250 9100 (New York)

+44 207 547 6500 (London)

e-mail: adr@db.com

ADR website: www.adr.db.com

Depositary bank's local custodian: Deutsche Bank Amsterdam

