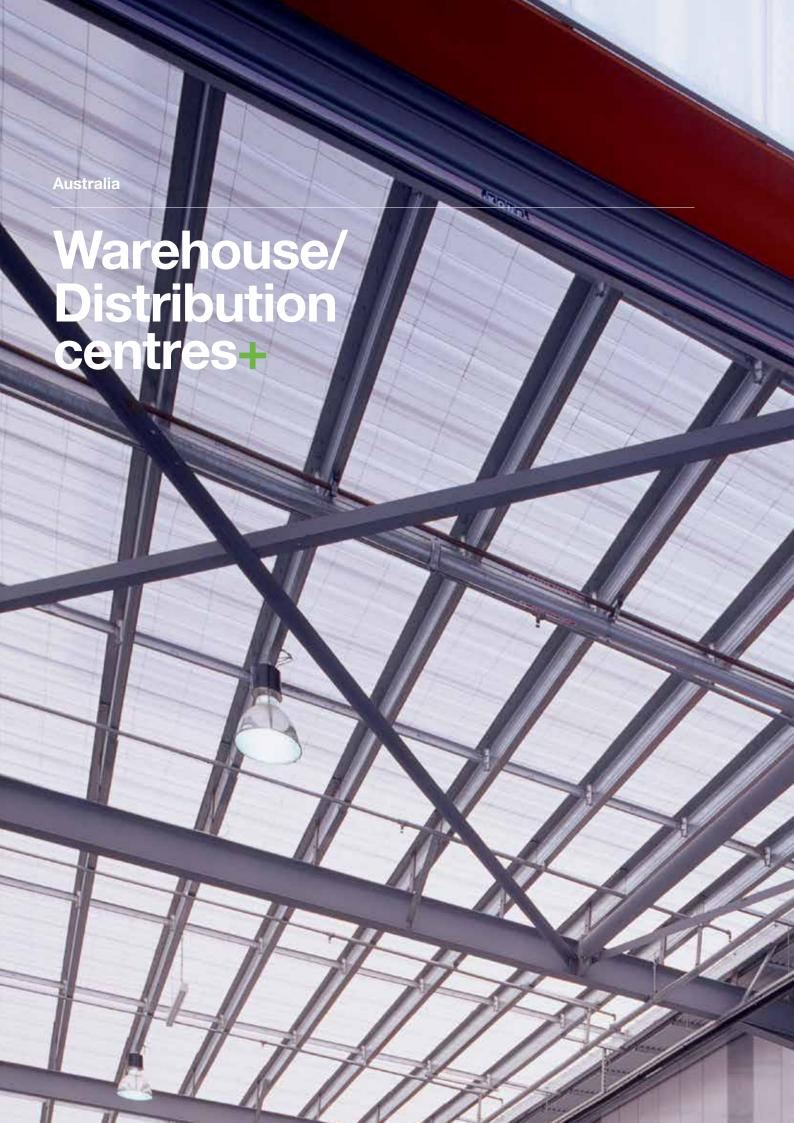






Table of contents

Australia		Europe
Warehouse/Distribution centres		Business parks
Kingston Distribution Centre	03	Air Park Paris-Sud
Perth Airport – Amerind	04	
Perth Airport – ITT Flygt	05	United Kingdom
Perth Airport – Toll Transport	06	Warehouse/Distribution centres
Roberts Distribution Centre – Building B	07	Amazon
Sheffield Distribution Centre	08	Citadel Logistics Centre
Southend Distribution Centre	09	Earlstrees Industrial Estate
Taylor Distribution Centre	10	Hinckley
Business parks		Maltby
Airgate Business Park	12	Pioneer Business Park
Botany Grove Business Park	13	Royal Oak Industrial Estate
Campus Business Park	14	Tunnel Industrial Estate
Clayton Business Park	15	Business parks
Euston Business Park	16	Gloucester Business Park
Forestridge Business Park	17	
Homebush Corporate Park	18	
IBC Corporate Centre	19	Notes:
Lidcombe Business Park	20	+ Properties are 100% owned, unless otherwise stated.
Moorabbin Business Park	21	
Orion Business Park	22	
Slough Business Park	23	
Port+ Business Park	24	
Port Central Business Park	25	
Industrial estates		
Alexandria Industrial Estate	27	
Burrows Industrial Estate	28	
Discovery Cove Industrial Estate	29	
Goldsborough Industrial Estate	30	
Homebush Bay Industrial Estate	31	
Keylink Industrial Estate	32	
Mitchell Industrial Estate	33	



Kingston Distribution Centre

90-110 Mills Road, Braeside, VIC



Property Description

+ Kingston Distribution Centre comprises a free standing industrial facility constructed in the early 1990's. The property is located in Braeside, an established south eastern industrial precinct 25 kilometres southeast of Melbourne CBD. The property has multiple access points and is in close proximity to major arterials in the Lower Dandenong and Boundary Road.

Asset type	Warehouse/distribution centre
Acquisition date	Lease Hold
Lettable area	40,554 sqm
Customers	+ Simon National Carriers

Perth Airport – Amerind

Abbott Road, Perth Airport, WA



Property Description

+ The Amerind facility at Perth Airport is a free standing distribution building constructed in 2008. It is located 10 kilometres north-east of the Perth CBD and is in close proximity to major infrastructure including the Perth Airport and Tonkin Highway.

Warehouse/distribution centre
1 December 2007
5,633 sqm
+ Amerind

Perth Airport - ITT Flygt

Tarlton Crescent, Perth Airport, WA



Property Description

+ The ITT Flyght facility at Perth Airport is a free standing distribution building constructed in 2007. It is located 10 kilometres north-east of the Perth CBD and is in close proximity to major infrastructure including the Perth Airport and Tonkin Highway.

Asset type	Warehouse/distribution centre
Acquisition date	Leasehold
Lettable area	2,951 sqm
Customers	+ Xylem Water Solutions

Perth Airport – Toll Transport

Horrie Miller Drive, Perth Airport, WA



Property Description

+ The Toll facility at Perth Airport is a free standing distribution building constructed in 2007. It is located 10 kilometres north-east of the Perth CBD and is in close proximity to major infrastructure including the Perth Airport and Tonkin Highway.

Asset type	Warehouse/distribution centre
Acquisition date	Lease Hold
Lettable area	19,557 sqm
Customers	+ Toll

Roberts Distribution Centre – Building B

81-85 Roberts Road, Chullora, NSW




Property Description

+ Roberts Distribution Centre, Building B, comprises three high clearance warehouses. The property is located in Chullora, 18 kilometres west of the Sydney CBD, with access to major arterials, M4 and M5 Motorways via Roberts Road.

Asset type	Warehouse/distribution centre
Acquisition date	1 February 2005
Lettable area	32,762 sqm
Customers	+ UTI Australia
	+ A Royale & Co
	+ Katalenn

Sheffield Distribution Centre

40-50 Sheffield Road, Welshpool, WA



Property Description

+ Sheffield Distribution Centre comprises two freestanding office and warehouse buildings with residual development land. The property is located in Welshpool with 13 kilometres north of the Perth CBD. The property is part of the Kewdale industrial precinct in close proximity to the railway freight terminal and Perth airport.

Asset type	Warehouse/distribution centre
Acquisition date	1 February 2005
Lettable area	19,565 sqm
Customers	+ Toll

Southend Distribution Centre



Property Description

+ Southend Distribution Centre comprises a single, office and warehouse. The building is located in Mascot, seven kilometres south of the Sydney CBD. The property is in close proximity to major infrastructure including the Sydney Airport and Port Botany as well as major arterials, Southern Cross Drive, the Eastern Distributor and M5 Motorway.

Asset type	Warehouse/distribution centre
Acquisition date	1 February 2005
Lettable area	33,049 sqm
Customers	+ Recall
	+ Volkswagon Group
	+ BMW Group

Taylor Distribution Centre

West Avenue, Edinburgh, SA



Property Description

+ Taylor Distribution Centre comprises two freestanding warehouses with the most recent being completed in 2007. The property is located in Edinburgh, 25 kilometres north of the Adelaide CBD. The property resides within the Edinburgh industrial precinct which is the predominant industrial area within South Australia.

Asset type	Warehouse/distribution centre
Acquisition date	31 August 2005
Lettable area	15,226 sqm
Customers	+ South Australia Trucking
	+ Comfresh



Airgate Business Park

360 Coward Street, Mascot, NSW



Property Description

+ Airgate Business Park comprises six freestanding office/warehouses which has been developed in stages since 2000. It is located in Mascot, seven kilometres south of the Sydney CBD with close proximity to major infrastructure including Sydney Airport and Port Botany. It is also well connected to major arterials such as Southern Cross Drive, Eastern Distributor and M5 Motorway.

Asset type	Business Park
Acquisition date	1 February 2005
Lettable area	40,849 sqm
Customers	+ Toll
	+ Nippon Express
	+ Woolworths

Botany Grove Business Park

21-23 Green Street and 16-20 Baker Street, Botany, NSW



Property Description

+ Botany Grove Business Park comprises six office/ warehouse facilities which have recently been refurbished. The property is located in Botany seven kilometres south of the Sydney CBD. Given its close proximity to Port Botany, it provides ideal facilities for third party logistic operators.

Asset type	Business Park
Acquisition date	1 February 2005
Lettable area	34,816 sqm
Customers	+ Thirty Second Bean Company
	+ Dimension Data
	+ UPS

Campus Business Park

350 Parramatta Road, Homebush, NSW




Property Description

+ Campus Business Park combines heritage architecture with modern industrial design. The park consists of eight buildings with a mixture of office, showroom and office/warehouse. Centrally located on Parramatta Road, it is 15 kilometres west of the Sydney CBD and is in close proximity to Sydney's major arterials, the M4 and M5 Motorways.

Asset type	Business Park
Acquisition date	1 February 2005
Lettable area	91,171 sqm
Customers	+ Fuji Xerox
	+ Toshiba
	+ Deutche Post

Clayton Business Park

1508 Centre Road, Clayton, VIC



Property Description

+ Clayton Business Park comprises 21 buildings formerly occupied by Nissan Motors. The property is located in Clayton, 20 kilometres south-east of Melbourne CBD. The property has multiple access and is in close proximity to major arterials including the Princes Highway.

Asset type	Business Park
Acquisition date	1 February 2005
Lettable area	148,515 sqm
Customers	+ Fantastic Holdings
	+ Artwrap
	+ Premoso

Euston Business Park

205 Euston Road, Alexandria, NSW



Property Description

+ Euston Business Park comprises a high-tech, three level office and warehouse facility. The property is located in Alexandria, five kilometres south of the Sydney CBD. The property is within close proximity to the Sydney Airport and the Sydney Ports.

Asset type	Business Park
Acquisition date	1 February 2005
Lettable area	21,249 sqm
Customr	+ Fedex
	+ Kone Corporation
	+ Deutche Group

Forestridge Business Park

14 Aquatic Drive, Frenchs Forest, NSW




Property Description

+ Forestridge Business Park comprises four attached buildings over four levels. The property is located in Frenchs Forest industrial precinct, 15 kilometres north of the Sydney CBD. The property has prominent exposure to Aquatic Drive, the major arterial road for the precinct.

Asset type	Business Park
Acquisition date	1 February 2005
Lettable area	17,081 sqm
Customers	+ Dell Australia
	+ Pearsons Australia

Homebush Corporate Park

1-5 Carter Street, Homebush Bay, NSW



Property Description

+ Homebush Corporate Park is a modern commercial, warehouse facility with residual development land.

The property is located in Homebush 15 kilometres west of the Sydney CBD. As it is situated within the Sydney Olympic Park precinct, the development land has the potential to be developed into commercial premises providing an additional 17,000 sqm of gross floor space.

Asset type	Business Park
Acquisition date	1 February 2005 and 30 June 2005
Lettable area	60,381 sqm
Customers	+ Toll
	+ Automotive Holdings Group
	+ Rural Fire Services

IBC Corporate Centre

29-33 Carter Street, Lidcombe, NSW



Property Description

+ IBC Corporate Centre comprises a warehouse facility with residual development land. The property is located in Homebush 15 kilometres west of the Sydney CBD, and is situated within the Sydney Olympic Park precinct.

Asset type	Business Park
Acquisition date	30 June 2006
Lettable area	67,294 sqm
Customers	+ Grays
	+ Couriers Please
	+ TNT

Lidcombe Business Park

31 Birnie Avenue (16 Parramatta Road), Lidcombe, NSW



Property Description

+ Lidcombe Business Park comprises seven freestanding office/warehouse buildings. The property is located in Lidcombe business precinct 15 kilometres west of the Sydney CBD. It is within close proximity to Sydney's major arterials in the M4 Motorway.

Asset type	Business Park
Acquisition date	1 February 2005
Lettable area	79,723 sqm
Customers	+ Brands Exclusive
	+ Commonwealth Bank Australia
	+ Nick Scali

Moorabbin Business Park

Corner, Centre Dandenong Road and Boundary Road, Mentone, Victoria



Property Description

- + The Moorabbin Airport and Business Park complex (294 hectares) occupies a substantial site approximately 21 kilometres from central Melbourne. It incorporates a number of components including:
- + Operational airfield (171 hectares)
- + Aviation related ground and building tenancies (111,703 sqm)
- + Kingston Central Plaza (gross lettable area: 101,019 sqm)
- + Chifley Business Park (modern industrial estate: 332,549 sqm)
- + Non-airside commercial development land parcels (73 hectares)
- + Industrial and retail investment land (50 hectares)

Asset type	Business Park
Acquisition date	25 May 2011
Land area	294 hectares
Customers	+ DFO
	+ Aldi
	+ The Good Guys

Orion Business Park

11-13 Orion Road, Lane Cove, NSW




Property Description

+ Orion Business Park comprises a modern office and warehouse unit estate located in Lane Cove. It is located 12 kilometres south-east of the Sydney CBD. The facility is in a prominent location, in close proximity to major arterials such as the M2 Motorway and the Gore Hill Freeway.

Asset type	Business Park
Acquisition date	1 February 2005
Lettable area	6,341 sqm
Customers	+ Mitsubishi
	+ Reece
	+ Style Setter

Slough Business Park

2 Slough Avenue, Silverwater, NSW



Property Description

+ Slough Business Park comprises ten freestanding office and warehouse buildings providing flexible unit configuration from 700 sqm to 3,000 sqm. The property is located in Silverwater, 16 kilometres east of the Sydney CBD. The property is one of Sydney's well known and established parks and is connected to Sydney's major arterials, the M4 and M5 Motorway via Silverwater Road.

•	
Asset type	Business Park
Acquisition date	1 February 2005
Lettable area	71,069 sqm
Customers	+ Camfli Farr Australia
	+ Discworld
	+ L'Occitane

Port+ Business Park

153 Bertie Street, Port Melbourne, VIC



Property Description

+ Toyotagreen Business Park was constructed in the 1970's. The property is located in Port Melbourne, three kilometres west of the Melbourne CBD.

Asset type	Business Park
Acquisition date	24 March 2005 and 14 April 2005
Lettable area	31,719 sqm
Customers	+ Austpac Logistics
	+ Ericsson
	+ Kone Corporation

Port Central Business Park

520 Graham Street, Port Melbourne, VIC



Property Description

- + Port Central Business Park is a multi-tenanted commercial/industrial business park located in the core city fringe industrial/ ommercial precinct of Port Melbourne, 3 km from the central business district (CBD).
- + The estate benefits from multiple street frontages to Graham, Plummer and Bridge Streets and provides direct access to major arterial roads including the Westgate, Princes and Monash Freeways and Citylink Tollway.

Asset type	Business Park
Acquisition date	December 2002
Lettable area	45,396 sqm
Customers	+ Toll
	+ Specsavers



Alexandria Industrial Estate

5-39 Bourke Road, Alexandria, NSW




Property Description

+ Alexandria Industrial Estate is a multi-unit estate accommodating various customer requirements from 400 sqm to 6,000 sqm. The property is located in Alexandria, five kilometres south of the Sydney CBD. The property is within close proximity to the Sydney Airport and Port Botany.

Asset type	Industrial Estate
Acquisition date	1 February 2005
Lettable area	43,750 sqm
Customers	+ Berwick + Bremick + MPD Printing

Burrows Industrial Estate

1-3 Burrows Road, Alexandria, NSW



Property Description

+ Burrows Industrial Estate comprises an industrial estate with five separate buildings. The property is located in Alexandria five kilometres south of the Sydney CBD. The property is within close proximity to both Sydney Airport and the Sydney Ports.

Asset type	Industrial Estate
Acquisition date	1 February 2005
Lettable area	26,814 sqm
Customers	+ Qantas
	+ Sealed Air Australia
	+ Staging Rentals

Discovery Cove Industrial Estate

1801 Botany Road, Banksmeadow, NSW



Property Description

+ Discovery Cove Industrial Estate consists of modern, mixed use office/warehouses. It is located in close proximity to Port Botany and Sydney Airport, providing ideal facilities for a number of third party logistic operators.

Asset type	Industrial Estate
Acquisition date	1 February 2005
Lettable area	49,378 sqm
Customers	+ Ceva Logistics
	+ Date Line Imports
	+ Infinet Service Logistics

Goldsborough Industrial Estate

Goldsborough Road and Produce Lane, Pooraka, SA



Property Description

+ The unit estate held on leasehold was completed in November 2008. It is located 11 Kilometres north of Adelaide CBD and is in close proximity to major arterials, Main North Road and Salisbury Highway.

Asset type	Industrial Estate
Acquisition date	Leasehold
Lettable area	21,802 sqm
Book value	+ Linfox
	+ SA Crate
	+ BASF Constructions

Homebush Bay Industrial Estate

35 Carter Street, Homebush, NSW



Property Description

+ Homebush Bay Industrial Estate comprises a freestanding warehouse facility. The property is located in Homebush, 15 kilometres west of the Sydney CBD, which is situated in the Sydney Olympic Park precinct.

Asset type	Industrial Estate
Acquisition date	1 February 2005
Lettable area	8,816 sqm
Customers	+ Styletread
	+ Lanxes

Keylink Industrial Estate

103-107 West Avenue, Edinburgh, SA



Property Description

+ Keylink Industrial Estate comprises a facility constructed for MTU Detroit Diesel Australia, a distributor of diesel and gas engines and power systems. The facility includes office, showroom, warehouse and workshop accommodation. It has low site coverage with substantial concrete hardstand provided. The estate is located in Edinburgh, approximately 26 kilometres north of the Adelaide CBD.

Asset type	Industrial Estate
Acquisition date	11 August 2006
Lettable area	5,980 sqm
Customers	+ MTU Detroit Diesel

Mitchell Industrial Estate

149 and 165 Mitchell Road, Alexandria, NSW



Property Description

- + Stage 1: Mitchell Industrial Estate (stage 1) comprises seven office/warehouse buildings. The property is located in Alexandria, five kilometres south of the Sydney CBD.
- + Stage 2: Mitchell Industrial Estate (stage 2) comprises two level commercial premises with a modern attached warehouse extensively refurbished in 2005.

r repeated and a	
Asset type	Industrial Estate
Acquisition date	1 February 2005
Lettable area	44,670 sqm
Customers	+ Toll
	+ Kuehne + Nagel
	+ Recall

Air Park Paris-Sud

Wissous, France



Property Description

+ Air Park Paris-Sud comprises a modern business park with two office buildings and a separate amenities centre. The business park is located in the municipality of Wissous, 12 km south of Paris, in the Essonne department (91). It is directly accessible from the A10 and A6 motorways and is five minutes from Paris Orly International Airport.

Asset type	Business Park
Acquisition date	14 November 2006
Lettable area	14,071 sqm
Customers	+ TKH Group
	+ EVE
	+ Claude Galien



Amazon

Jersey Marine, Swansea, Wales



Property Description

+ The property comprises a purpose-built distribution warehouse and ancillary office space for customer, Amazon. It is located at Jersey Marine, approximately three miles east of Swansea.

Warehouse/distribution centre
1 January 2007
75,066 sqm
+ Amazon

Citadel Logistics Centre

Wolverhampton, West Midlands, England



Property Description

+ Citadel Logistics Centre comprises a high-clearance distribution warehouse and ancillary office space. The property is located approximately three miles from Wolverhampton city centre and in close proximity to major arterials, the M6 and M5 motorways.

Property details

Asset type	Warehouse/distribution centre
Acquisition date	5 March 2008
Lettable area	30,003 sqm

38

Earlstrees Industrial Estate

Corby, East Midlands, England



Property Description

+ Earlstrees Industrial Estate comprises a distribution warehouse. The property is located one mile north of the Corby town centre and has good access to the local and regional road networks.

Asset type	Warehouse/distribution centre
Acquisition date	2 April 2008
Lettable area	3,774 sqm
Customers	+ Zeus Packaging

Hinckley

Hinckley, East Midlands, England



Property Description

+ Hinckley is comprised of a distribution warehouse. The property is located one mile from Hinckley town centre which lies midway between Leicester and Coventry and is 20 miles east of Birmingham. Hinckley has easy access to major arterials, M69, M1 and M6 motorways. The property is held in a 50:50 joint venture with Scottish Widows Unit Funds Limited.

Asset type	Warehouse/distribution centre
Acquisition date	13 April 2007
Ownership	50%
Lettable area	8,965 sqm
Customers	+ Armstrong Logistics

Maltby

Rotherham, North East England



Property Description

+ Maltby comprises a stand alone distribution warehouse. The property is located on the western edge of Maltby, approximately 7 miles from Rotherham. The property fronts the A631 and is in close proximity to the M18 and M1 motorways.

Asset type	Warehouse/distribution centre
Acquisition date	20 September 2006
Lettable area	11,412 sqm

Pioneer Business Park

Ellesmere Port, North West England



Property Description

+ Pioneer Business Park comprises a distribution warehouse. The property is located approximately 10 miles north of Chester town centre and 18 miles south east of Liverpool, with direct connection to the M53 motorway.

Asset type	Warehouse/distribution centre
Acquisition date	24 April 2007
Lettable area	19,537 sqm
Customer	+ Prowell

Royal Oak Industrial Estate

Daventry, East Midlands, England



Property Description

+ Royal Oak Industrial Estate comprises a single distribution warehouse. The property is located to the north west of Daventry, Northamptonshire in an established commercial location fronting onto Royal Oak Way North, one of the principle industrial estates in Daventry. It is situated approximately 14 miles from Northampton with access to the A45 and major arterials, M1 motorway and the A5.

Asset type	Warehouse/distribution centre
Acquisition date	1 July 2007
Lettable area	92,528 sqm

Tunnel Industrial Estate

West Thurrock, South East England



Property Description

+ Tunnel Industrial Estate comprises a high-clearance distribution warehouse and two-storey office block. The property is located in West Thurrock, approximately two miles west of Grays town centre and 22 miles east of London. The estate is situated less than one mile to the south of the M25 motorway and the A13.

Asset type	Warehouse/distribution centre
Acquisition date	20 September 2006
Lettable area	17,646 sqm
Customer	+ Unilever



Gloucester Business Park

Hucclecote, Gloucester, England



Property Description

+ The property comprises a modern high bay distribution and logistics warehouse unit located within Gloucester Business Park, a 74 acre out of town business park situated just outside of the city of Gloucester. The park is located alongside the M5 and A417 dual carriageway the park provides fast access to destinations in the Midlands, North, Wales, South West and South East.

Asset type	Business Park
Acquisition date	20 September 2006
Lettable area	24,262 sqm
Customer	+ Wincanton Holdings

