#### The Resource Growth Company

**QEP** Resources, Inc.

Second Quarter 2013 Operations Update July 31, 2013

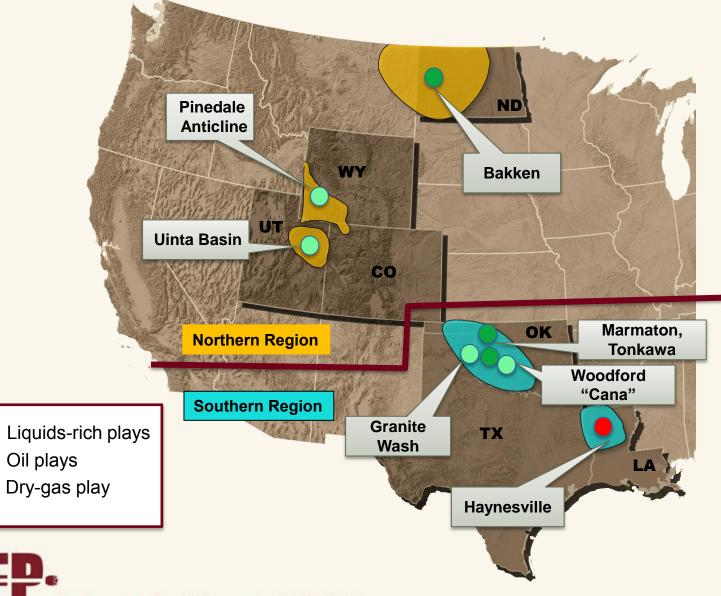
### CAUTIONARY STATEMENTS REGARDING FORWARD-LOOKING STATEMENTS AND NONPROVED RESERVES

This presentation includes forward-looking statements within the meaning of Section 27(a) of the Securities Act of 1933, as amended, and Section 21(e) of the Securities Exchange Act of 1934, as amended. Forward-looking statements can be identified by words such as "anticipates", "believes", "forecasts", "plans", "estimates", "expects", "should", "will", or other similar expressions. Such statements are based on management's current expectations, estimates and projections, which are subject to a wide range of uncertainties and business risks. These forward-looking statements include statements regarding: forecasted production and capital expenditures; well costs and average estimated ultimate recoveries per well; estimated reserves; plans for drilling and completion; ethane rejection; and potential locations for wells. Actual results may differ materially from those included in the forward-looking statements due to a number of factors, including, but not limited to: the availability of capital; changes in local, regional, national and global demand for natural gas, oil and NGL; natural gas, NGL and oil prices; potential legislative or regulatory changes regarding the use of hydraulic fracture stimulation: impact of new laws and regulations: elimination of federal income tax deductions for oil and gas exploration and development; drilling results; shortages of oilfield equipment, services and personnel; operating risks such as unexpected drilling conditions; weather conditions; changes in maintenance and construction costs and possible inflationary pressures; the availability and cost of credit; permitting delays; and the other risks discussed in the Company's periodic filings with the Securities and Exchange Commission, including the Risk Factors section of the Company's Annual Report on Form 10-K for the year ended December 31, 2012. QEP Resources undertakes no obligation to publicly correct or update the forward-looking statements in this news release, in other documents, or on its Web site to reflect future events or circumstances. All such statements are expressly qualified by this cautionary statement.

The Securities and Exchange Commission (SEC) requires oil and gas companies, in their filings with the SEC, to disclose proved reserves that a company has demonstrated by actual production or through reliable technology to be economically and legally producible at specific prices and existing economic and operating conditions. The SEC permits optional disclosure of probable and possible reserves calculated in accordance with SEC guidelines; however, QEP has made no such disclosures in its filings with the SEC. QEP also uses the term "EUR" or "estimated ultimate recovery," and SEC guidelines strictly prohibit QEP from including such estimates in its SEC filings. EUR, as well as estimates of probable reserves, are by their nature more speculative than estimates of proved reserves and, accordingly, are subject to substantially more risks of actually being realized. Actual quantities that may be ultimately recovered from QEP's interests may differ substantially from the estimates contained in this presentation. Investors are urged to closely consider the disclosures and risk factors in QEP's most recent Annual Report on Form 10-K and in other reports on file with the SEC.



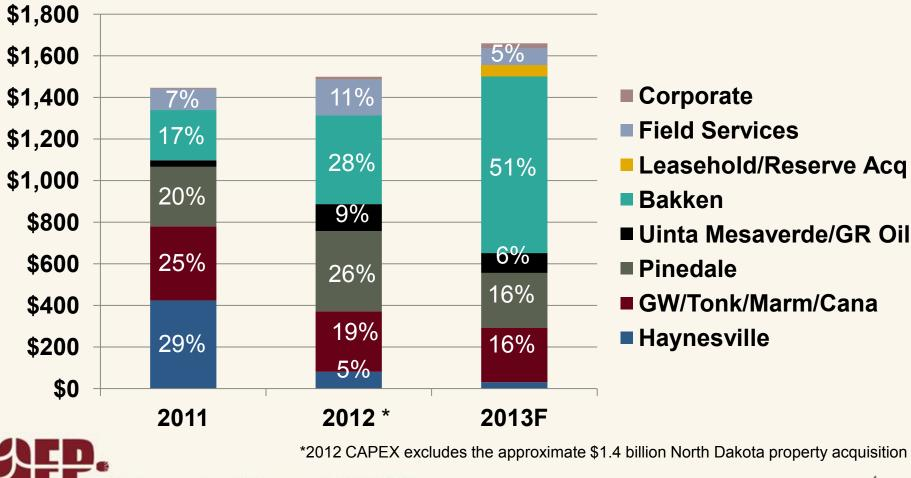
# 98% of QEP Energy's 2013 CAPEX budget is allocated to oil and liquids-rich gas plays



The Resource Growth Company 
 NYSE: QEP

# QEP Resources plans to allocate over half of 2013 CAPEX to the Williston Basin

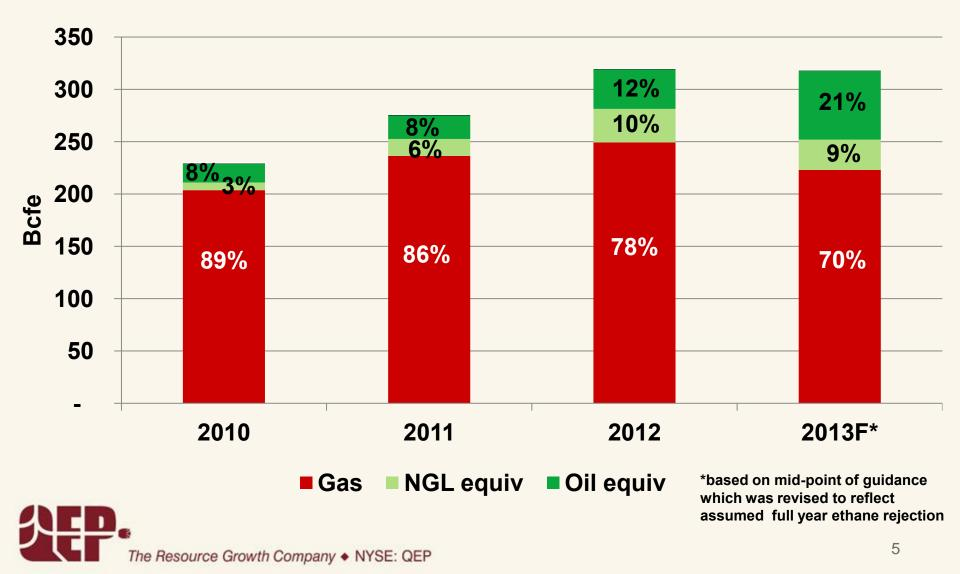
#### \$MM



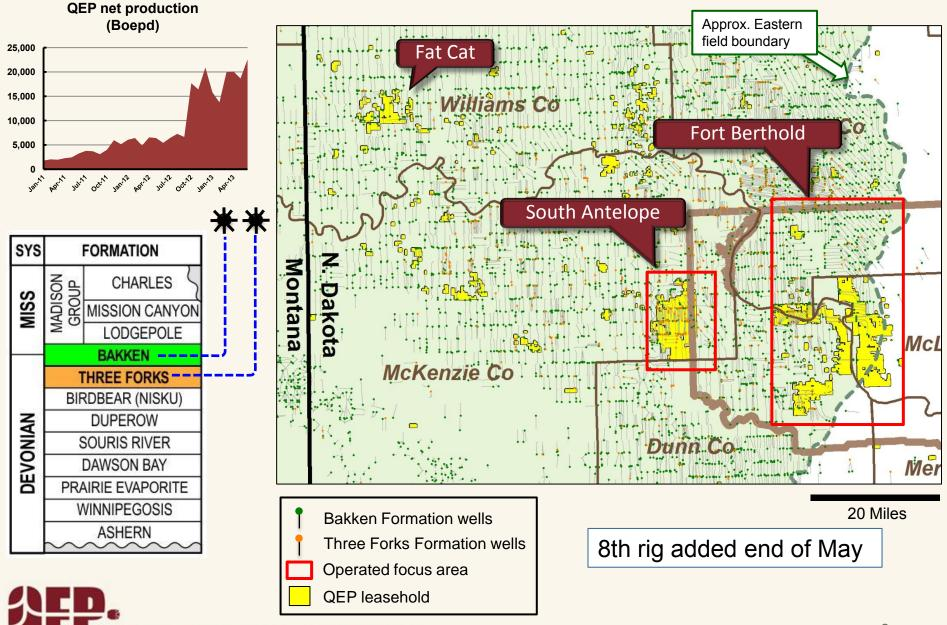
The Resource Growth Company 

NYSE: QEP

# QEP Energy expects its production mix will change dramatically in 2013



## QEP has 116,000 net acres in the Williston Basin



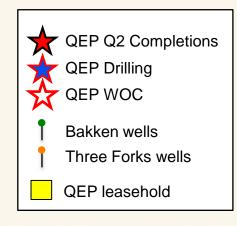
The Resource Growth Company 

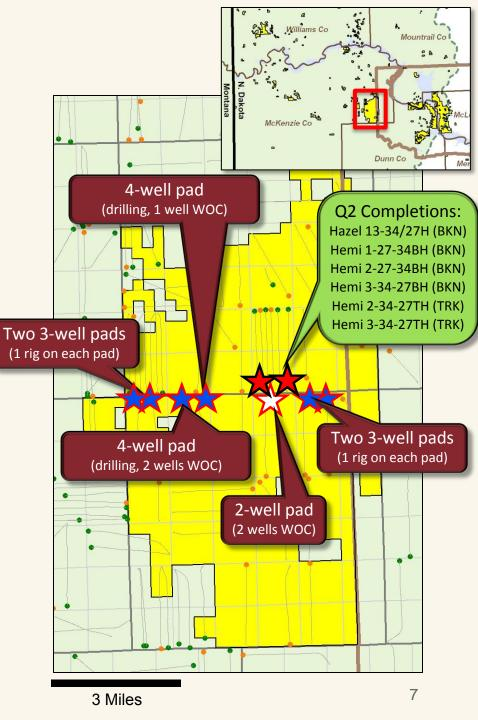
NYSE: QEP

# South Antelope Activity

- 5,000 to 12,500-ft laterals
- Proved reserves of 55 MMBoe\*
- Probable reserves of 70 MMBoe\*
- 95 Bakken/Three Forks PUD locations\*
- Average EUR of 1,150 MBoe/well for Bakken long laterals post 1/1/2010
- Average EUR of 1,020 MBoe/well for Three Forks long laterals post 1/1/2010

\* As of December 31, 2012





# **Fort Berthold Reservation Activity**

McKenzie Co Fort Berthold Reservation • 5,000 to 12,500-ft laterals Dunn Co Proved reserves of 45 MMBoe\* 152 Bakken/Three Forks PUD locations\* Q2 Completions: (2 Bkkn, 2 TF) EUR 300 to 900 MBoe/well (avg. 640 Eastern edge MBoe/well) (Three Forks and Bakken) 4-well pad being defined (4 wells WOC) by drilling \* As of December 31, 2012 2-well pad 10-well Buffalo pad (2 wells WOC) (1 rig - 5 wells drilling) 10-well Skunk Creek pad **QEP** Completions (1 rig - 5 wells drilling) **QEP** Drilling **QEP WOC** Bakken wells Three Forks wells Q2 Completions: Independence Pad, Pod 2 **QEP** leasehold (3 Bkkn, 2 TF) 6 Miles

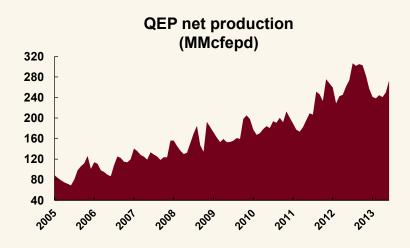
The Resource Growth Company 

NYSE: QEP

Williams Co

Mountrail Co

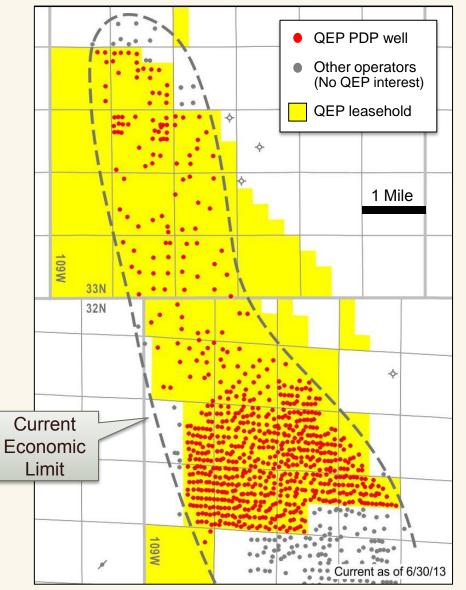
## Up to 900 remaining locations at Pinedale



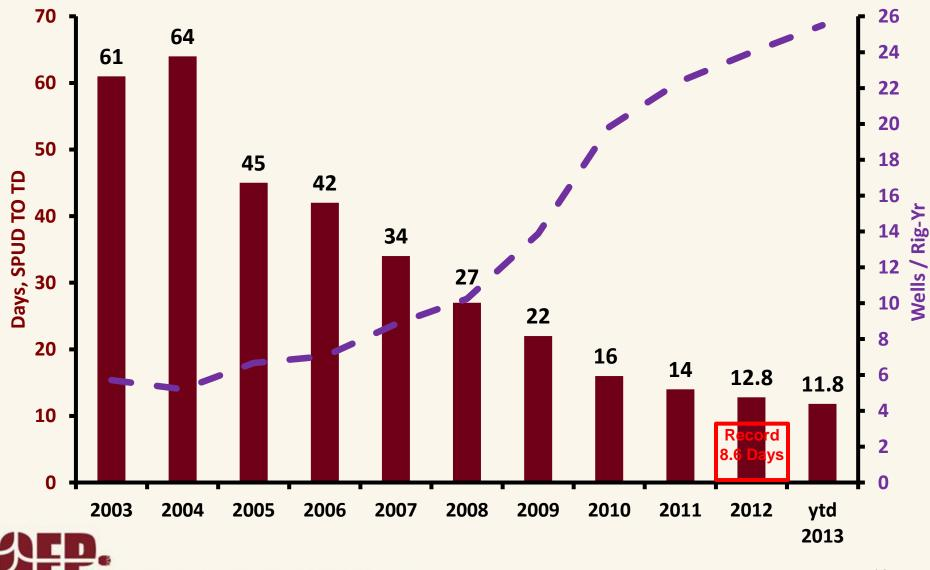
- Proved reserves 1.53 Tcfe\*
  - 452 PUD locations on a combination of 5 to 10-acre density \*
- Up to 900 remaining locations
- 102 well completions in 2012
- 110 new completions planned for 2013
- \$4.2 MM average well cost

\* As of December 31, 2012





### Pinedale spud to TD drill times continue to decline; maintaining our low-cost advantage

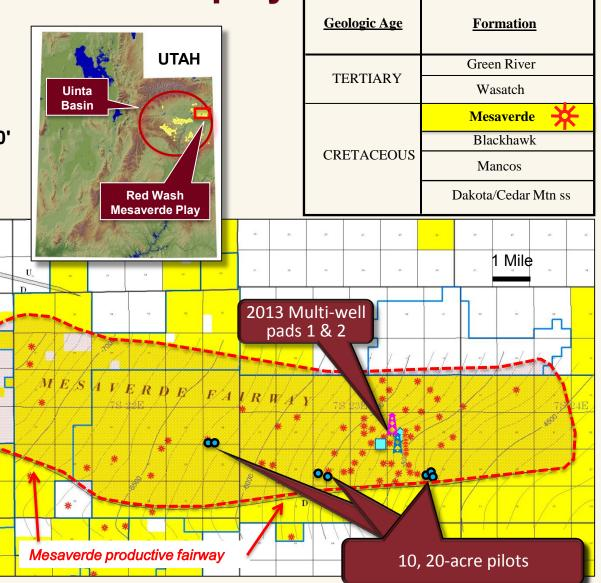


The Resource Growth Company 

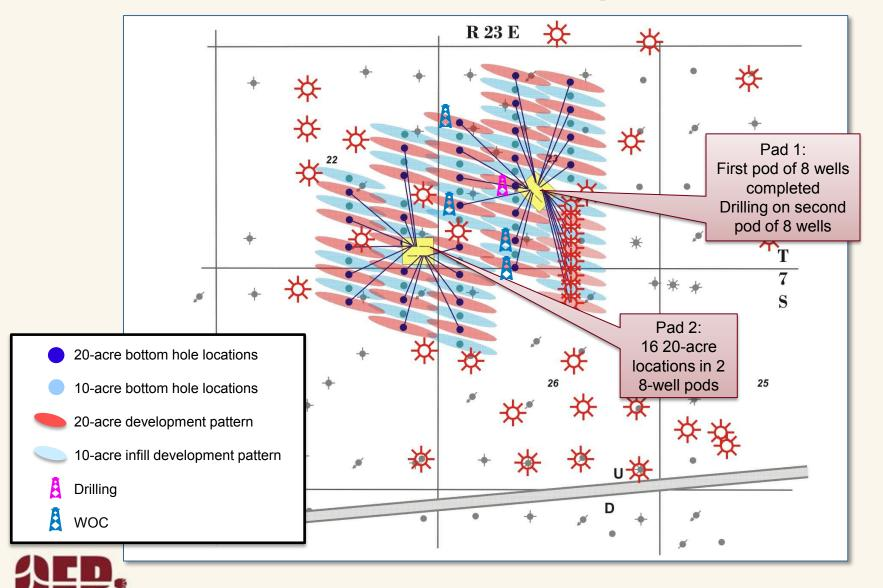
NYSE: QEP

## Over 3,200 potential locations in the Uinta Basin Red Wash Lower Mesaverde play

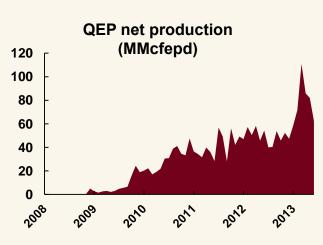
- Proved reserves of 429 Bcfe\*
  - 225 PUD locations on 40-acre density\*
- Vertical wells to average TD of 11,000'
- \$2.3 MM average well cost
- Average EUR 2.3 Bcfe
- Over 32,000 net acres (primarily 86.5% NRI)
- \* As of December 31, 2012
  - \* Producing Mesaverde wells
  - 2013 Pilot Well Location
  - 2013 Directional Drilling Pad
  - A Drilling
  - 👌 woc
    - QEP leasehold



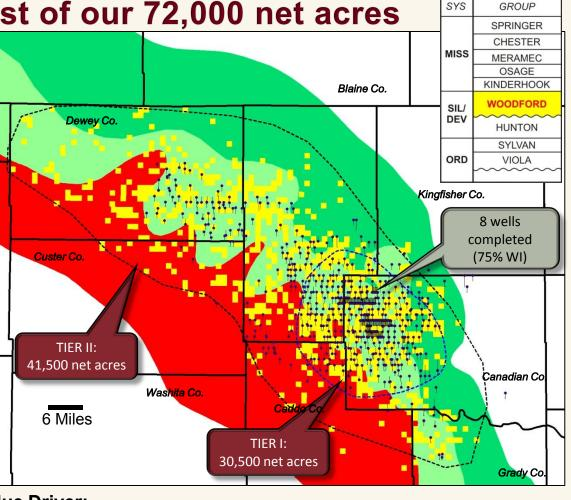
### QEP began pad drilling in the Uinta Basin Red Wash Lower Mesaverde Play last November



### Woodford "Cana" economics include significant value from liquids across most of our 72,000 net acres



- Proved reserves 337 Bcfe\*
  - 156 PUD locations\*
- 3,228 additional potential locations (including 1,864 in Tier 1)
- 20% average working interest in Tier I lands
- \$8 MM average well cost
- 8 QEP-operated new well completions in Q2 of 2013
- Significant NGL (25 to 130 bbls/MMcf)



#### Value Driver:

Predominately condensate and NGL 15% of QEP net acres

Significant condensate and NGL

54% of QEP net acres

Dry gas 31% of QEP net acres QEP leasehold (Woodford or deeper)

Woodford wells completed

Woodford wells drilling & WOC

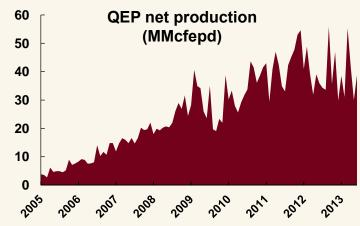


\* As of December 31, 2012

The Resource Growth Company 
 NYSE: QEP

# QEP has 21,000 net acres in the Granite Wash play in the Texas Panhandle

PENNSYLVANIAN



- \$7 MM average operated well costs
- EUR 500 MBoe to 1,200 MBoe/well

#### After processing peak daily production rates for operated wells

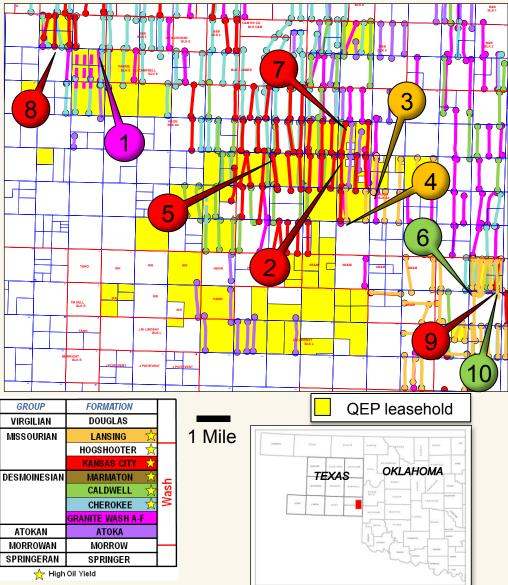
#### completed in Q2:

1.	Edwards 56 SL 2H	212 BOPD	512 BNGLPD	3033 MCFPD	(72% WI)
2.	Puryear 2709H	230 BOPD	91 BNGLPD	390 MCFPD	(100% WI)

#### After processing peak daily production rates for outside-operated wells completed in Q2:

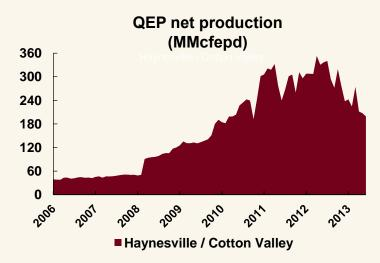
-						
3.	1102 BOPD	161 BNGLPD	621 MCFPD	(4% WI)		
4.	587 BOPD	76 BNGLPD	293 MCFPD	(4% WI)		
5.	788 BOPD	375 BNGLPD	1417 MCFPD	(5% WI)		
6.	440 BOPD	98 BNGLPD	5429 MCFPD	(1.4% WI)		
Operated well in progress:						

7. Huff 3408H     WOC     (100% WI)       Outside operated wells in progress:					
8.	Lancaster 8-58H	WOC	(24% WI)		
9.	Stiles 68 28-68H	Drilling	(1.4% WÍ)		
10.	Stiles 68 30-68H	Drilling	(1.4% WI)		



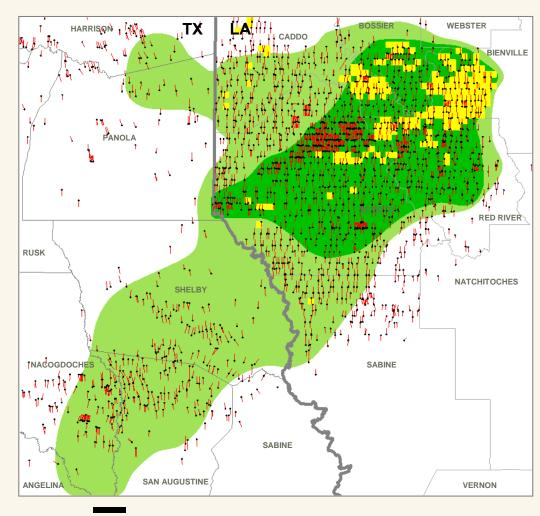


#### 50,600 net acres in the core of the Haynesville Shale play



- Proved reserves 470 Bcf\*
  - 52 PUD locations\*
- 1,000 additional potential locations on 80-acre density
- Average EUR 6 to 8 Bcf/well

•As of December 31, 2012 Haynesville only





The Resource Growth Company 

NYSE: QEP

**QEP** Leasehold

Haynesville Tier I Haynesville Tier II

Haynesville producing wells